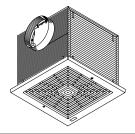
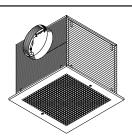


# SPECIFICATION SHEET

# CEILING MOUNT VENTILATORS ZQ105 & ZQ155 SERIES



**DIMENSIONS** 



## FEATURES —

#### GRILLE:

- · Conceals interior
- · Low profile styling blends with any decor
- White polymeric

#### **BLOWER:**

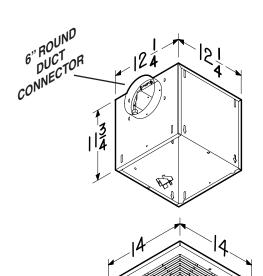
- Low RPM for quiet operation
- · Resilient anti-vibration mounts
- Dynamically-balanced, polymeric, centrifugal blower wheel for quiet, efficient performance
- · Permanently lubricated, thermally protected motor
- · Plug-in motor rated at 120 VAC
- Designed for continuous operation

#### HOUSING:

- · Rugged, 20 gauge galvanized steel
- 6" round duct connector
- 1/2" acoustic insulation inside
- May be installed in ceiling or wall (size permitting)
- 8-position mounting brackets for easy installation and greater adaptability to various mounting requirements
- Automatic backdraft damper located within duct connector
- Factory-shipped in horizontal discharge position easily converted to vertical discharge

#### ACCESSORIES (purchase all separately):

- SC100W 3-Amp, Electronic Variable Speed Control
- Model CD60W 60-Minute Time Control
- Model 961L In-line Adapter Kit
- Model RD1 Radiation Damper
- Model 80L Electronic Speed Control (Internal)









These units are UL listed for use over bathtubs and showers when connected to a GFCI-protected branch circuit.

PennBarry | 605 Shiloh Rd. Plano, TX 75074 | 1 972-212-4700 | www.pennbarry.com

REFERENCE	QTY.	REMARKS	Project
			Location
			Architect
			Engineer
			Contractor
			Submitted by Date

02J 1103123B

# PERFORMANCE RATINGS - CEILING MOUNT VENTILATORS ZQ105 & ZQ155 SERIES

# AMCA LICENSED PERFORMANCE

		CFM / SONES - AT STATIC PRESSURES (Ps - inches of H <sub>2</sub> O)													
MODEL NO.	NOMINAL VOLTAGE		0.0" Ps	.10" Ps	.125" Ps	.250" Ps	.375" Ps	.50" Ps	.625" Ps	.750" Ps	.875" Ps	1.0" Ps	NOMINAL RPM	AMPS @60 Hz	WATTS
ZQ105	120 VAC	CFM Hor. SONES Hor.	136 0.5	115 0.8	109 0.9	93 1.3	80 1.8	65 2.3	44 3.0	12 3.2			640	1.1	87
		CFM Ver. SONES Ver.	138 0.7	117 0.9	112 1.0	94 1.3	80 1.8	67 2.2	46 2.8	13 3.0			650	1.1	87
ZQ155	120 VAC	CFM Hor. SONES Hor.	181 1.3	161 1.4	157 1.5	141 2.2	132 2.6	124 3.1	114 3.6	94 4.1	62 4.6		710	1.3	100
		CFM Ver. SONES Ver.	179 1.4	163 1.6	160 1.6	149 2.0	142 2.5	133 3.0	122 3.3	105 3.6	73 3.9	23 4.2	750	1.3	100

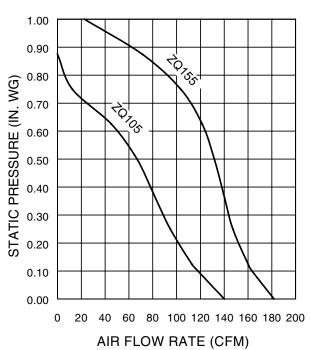
Performance ratings include the effects of inlet grille and backdraft damper in the airstream. Speed (RPM) shown is nominal. Performance is based on actual speed of test. The sound ratings shown are loudness values in fan sones at 5' (1.5m) in a hemispherical free field calculated per AMCA Std. 301. Values shown are for Installation Type B: Free inlet fan sone levels. Performance shown is for Installation Type B: Free inlet, Ducted outlet.







These units are UL listed for use over bathtubs and showers when connected to a GFCI-protected branch circuit.



### WEIGHT

MODEL NO.	SHIPPING WT.
ZQ105	22.8 lbs.
ZQ155	23.1 lbs.