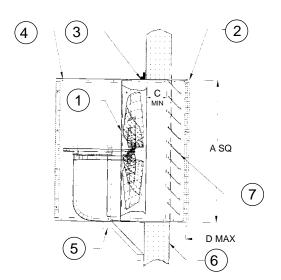
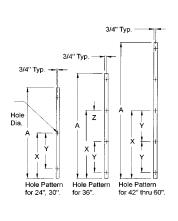
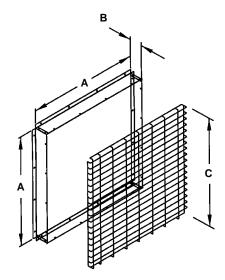
Breezeway Front Guard Models: BC/BCH/BHH







Legend

- 1. Fan (shown for reference only)
- 2. Front Guard
- 3. Perimeter Angle (part of Wall Mounting Sleeve)
- 4. Wall Mounting Sleeve (shown for reference only)
- 5. Angle Support (By Others)
- 6. Wall
- 7. Wall Shutter (Optional)

Dimensional Data

| | Size | | | | | | | | |
|------------------|---------|---------|---------|---------|---------|----------|----------|--|--|
| | 24 | 30 | 36 | 42 | 48 | 54 * | 60 * | | |
| A ^{SQ.} | 32 1/4 | 38 1/4 | 44 1/4 | 50 1/4 | 56 1/4 | 62 3/8 | 68-3/8 | | |
| В | 5 | 5 | 5 | 5 | 5 | 5 | 5 | | |
| С | 32 3/8 | 38 3/8 | 44 3/8 | 50 3/8 | 56 3/8 | 62 1/2 | 68 1/2 | | |
| Screen | 1 Piece | 2 Pieces | 2 Pieces | | |

*BHH only.

All dimensions in inches.

Hole Pattern Dimensional Data

| | Size | | | | | | | | | |
|----------|--------|--------|--------|--------|--------|---------|---------|--|--|--|
| | 24 | 30 | 36 | 42 | 48 | 54 | 60 | | | |
| Α | 32 1/4 | 38 3/4 | 44 1/4 | 50 1/4 | 56 1/4 | 62 3/8 | 68 3/8 | | | |
| Х | 16 1/8 | 19 1/8 | 22 1/8 | 25 1/8 | 28 1/8 | 31 3/16 | 34 3/16 | | | |
| Y | 14 | 15 | 13 | 10 1/2 | 12 | 15 | 15 | | | |
| Z | N/A | N/A | 6 1/2 | N/A | N/A | N/A | N/A | | | |
| Hole Dia | 17/64 | 17/64 | 5/16 | 5/16 | 5/16 | 5/16 | 5/16 | | | |
| # Holes | 3 | 3 | 4 | 5 | 5 | 5 | 5 | | | |

Notes: 1. Guards should be installed when fans are located within seven feet of floor and/or working level or within reach of personnel. (Review OSHA codes).

All dimensions in inches.

- 2. Standard Factory shipment is knocked down (kd). Assembled part must be specified at time of order.
- 3. Guards have a 1.50" flange.

Material: Galvanized Steel Housing



1401 North Plano Road, Richardson, TX 75081 Ph: 972.234.3202 Fax: 972.497.0468 www.PennBarry.com

Submittal Sheet Breezeway - BHH Front Guard

its. When approved, it represents details for fabrication, as such, PennBarry will not be responsible