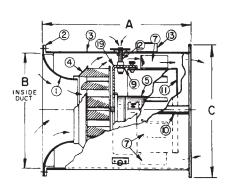
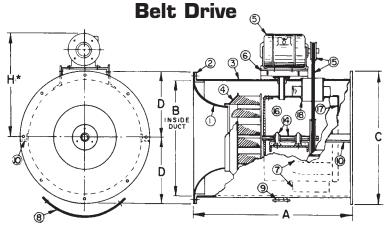
CENTREX - Model "REX"

Direct Drive





Legend

- 1. Spun Inlet Venturi
- 2. Angle Rings
- 3. Alum. Outer Fan Housing
- 4. Alum. Centrifugal Fan Wheel
- 5. Ball Bearing Motor
- 6. Motor Support Frame (Belt Drive Only)
- 7. Conversion Air Flow Vanes (Not Supplied On Rex08)

- 8. Gasketed Access Panel
- 9. Anti-Vibration Mounts
- 10. Suspension Angle Supports
- 11. Removable Motor Cover†
- 12. Motor Cooling Tubes Supports & Electrical Conduit Guide†
- 13. Junction Box

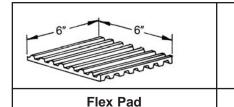
- Wheel Shaft & Bearing (Belt Drive Only)
- 15. V-Belt & Pulleys (Belt Drive Only)
- 16. Isolated Bearing Compartment (Belt Drive Only)
- 17. Removable Bearing Cover (Belt Drive Only)
- 18. Belt Guide Enclosure (Belt Drive Only)
- 19. Motor Support Housing†

Dimensional Data

	Direct Drive			Belt Drive					
	REX08	REX10	REX12	REX12B	REX14B	REX20B	REX22B	REX27B	REX33B
Α	16 1/2	21	22	23	25	30	32	36	38
B ^{Dia.}	12 7/8	14 1/2	19	19	23	27 3/4	33 1/4	40 1/2	49 1/2
C ^{Dia.}	15 5/8	17 1/4	21 3/8	21 3/8	25 3/8	30 1/8	35 5/8	43 1/4	52 3/4
D	7 13/16	8 5/8	10 11/16	10 11/16	12 11/16	15 1/16	17 13/16	21 5/8	26 3/8
E	13 1/2	21 1/4	23 1/2	23 1/2	25 1/2	34	37 3/4	46 3/4	53 1/4
F	9 1/4	11 3/8	13 3/8	13 3/8	15 1/8	16 5/8	18 5/8	24	27 1/8
H*	NA	NA	NA	23 11/16	25 1/2	29	33	41	46
App Shp Wt in Lbs**	25	35	50	72	98	167	175	325	525

^{*} Maximum for Open Motors and Highest H.P. available for that size.

Optional Accessories



Floor Mounting

Center Line of Unit

Support Legs Ceiling, Floor Or Wall Mtg.



Vibration Hanger Ceiling Mounting

Material: Aluminum Housing



PENN BARRY

1401 North Plano Road, Richardson, TX 75081 Ph: 972.234.3202 Fax: 972.497.0468 www.PennBarry.com

Submittal Sheet

CENTREX - Model "REX"

Round Centrifugal Inline Fans
Direct and Belt Drive

[†] These Items for Direct Drive Models Only
** Shipping weights are less motor.

All dimensions in inches.