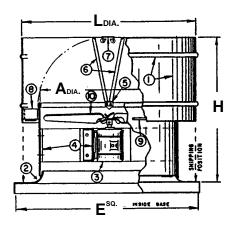
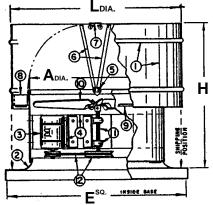
Hi-Ex

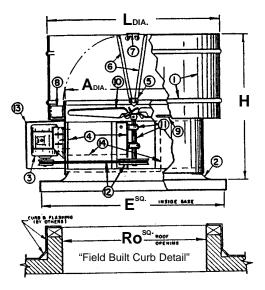
Direct Drive

Belt Drive

Remote Drive







HC Models 24-72 HF Models 24-60 HX Models 24-48

Legend

- 1. Protective Windband (Ribbed Reinforced)
- 2. Spun Inlet Venturi
- 3. Ball Bearing Motor
- 4. Drive Support Assembly (Plate Steel Webs)
- 5. Drainage Gutter
- 6. Butterfly Damper Assembly
- 7. Damper Stop Rubber Cushioned

- 8. Supporting Brackets
- 9. Flutter Guard
- 10. Propeller
- 11. Fan Shaft & Bearings (Belt Drive Only)
- 12. Belt & Pulleys (Belt Drive Only)
- 13. Motor Weather Cover (Remote Drive Only)
- Belt & Bearing Enclosure with Air Guide (Optional Remote Drive Only)

Dimensional Data

	Direct Drive and Belt Drive							
	24	30	36	42	48	54	60	72
A DIA.	26	32	38	44	50	56	62	74
Н	40	44	48	51	60	62	65	66 1/2
L DIA.	33	39	45	51	57	63	69	81
E† sq.	36	42	48	54	60	66	72	84
Ro sq.	26	32	38	44	51	57	63	75

[†] Outside dimension of curb should be 1 1/2" less than 'E' dimension.

All dimensions in inches.

Material: Galvanized Steel Housing (Aluminum housing is available as an option)



PENN BARRY

1401 North Plano Road, Richardson, TX 75081 Ph: 972.234.3202 Fax: 972.497.0468 www.PennBarry.com

Submittal Sheet

Hi-Ex - Models HC, HF & HX

Upblast Axial Roof Exhausters Direct, Belt or Remote Drive